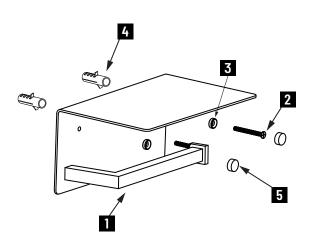
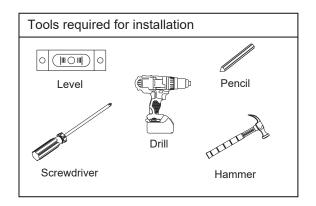
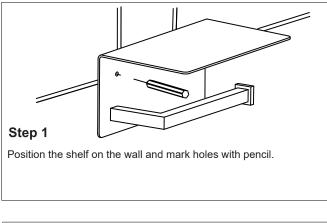
266 COLLECTION

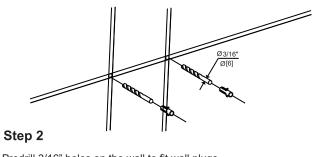
TISSUE HOLDER WITH SHELF 266159



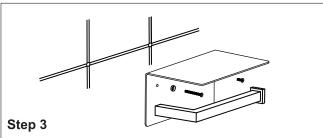
1.Tissue Holder with shelf x 1 2.Wall Screw x 2 3.Bracket x 2 4.Plug x 2 5.End Cap x 2







Predrill 3/16" holes on the wall to fit wall plugs. Insert wall plugs into the wall.



Position the shelf the plugs and install screws. (Through the brackets).

