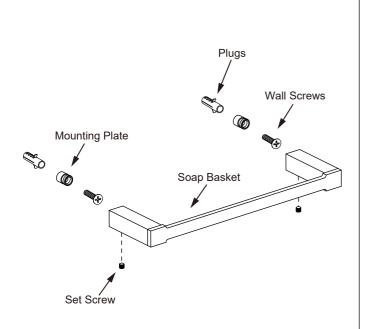
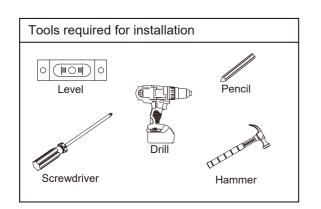
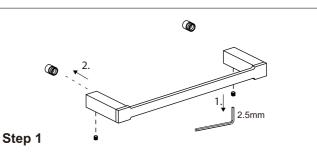
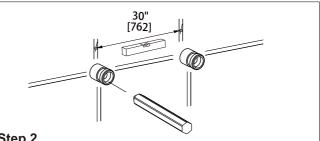
TURIN COLLECTION TOWEL BARS 151300





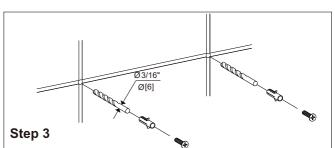


Loosen the set screw on the accessory and remove the backing plate. Position the accessory against the wall and mark outline with pencil.

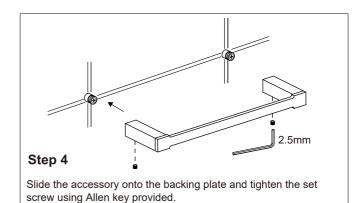


Step 2

Position the backing plate flat side down on the wall and mark holes with pencil.



Predrill 3/16" holes on the wall to fit wall plugs. Insert wall plugs into the wall. Position backing plate flat side down over the plugs and install screws.



KARTNERS.COM | 1146 15TH ST. W. | NORTH VANCOUVER, BC | 604.628.0567