KARTNERS



PRODUCT NAME: BRADFORD - Fixed Panel Beveled

Glass Clamp With Large Leg

PRODUCT CODE: 50032

MATERIAL: All-brass construction

KEY FEATURES: Glass Clamp.

Glass to Wall. Beveled.

FINISHES: • Polished Chrome (99)

Brushed Nickel (81)

Matte Black (48)

Brushed Brass (78)

SPECIAL Please see our website for

FINISHES full list samples

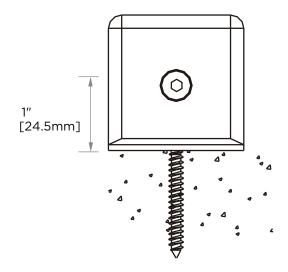
AVAILABLE:

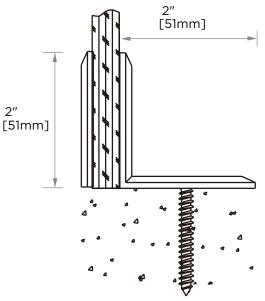
WARRANTY:

Lifetime Limited (Residential Use) Three Years (Commercial Use)

BRADFORD SERIES

Fixed Panel Beveled Glass Clamp With Large Leg 50032



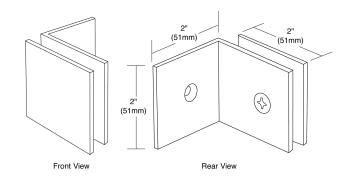


Specifications:

Material: Solid brass Glass Thickness Range: 3/8" (10mm) to 1/2" (12mm) Hole Size Required: 5/8" (16mm) or 3/4" (19mm) Includes: Mounting screw and gaskets

Template Shown on Next Page

GLASS CLAMPS Square with Large Leg



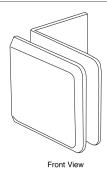
Specifications:

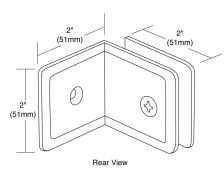
Material: Solid brass Glass Thickness Range: 3/8" (10mm) to 1/2" (12mm) Hole Size Required: 5/8" (16mm) or 3/4" (19mm) Includes: Mounting screw and gaskets

Template Shown on Next Page

GLASS CLAMPS

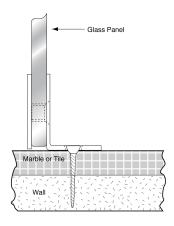
Beveled with Large Leg





4Y-47

TYPICAL INSTALLATION

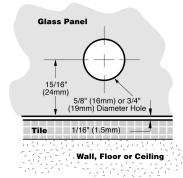



GLASS CLAMPS

THE TEMPLATE ON THIS PAGE APPLIES TO THE FOLLOWING CLAMPS:

TEMPLATE

Important: Project measurements from the edge of the glass.





NOTE: Dimensions and specifications are subject to change without notice.