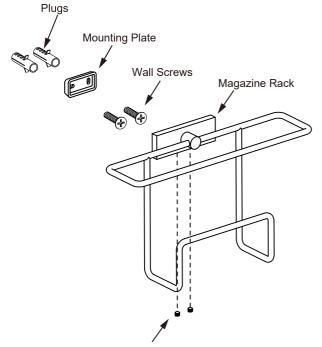
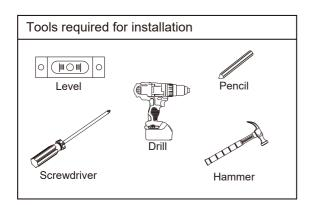
## **MADRID COLLECTION**

## MAGAZINE HOLDER

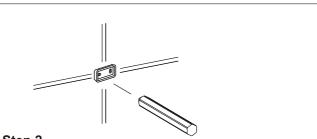
262140



Set Screw



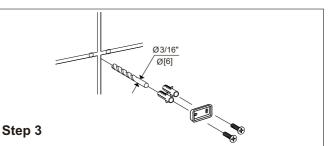
## Step 1 Loosen the set screw on the accessory and remove the backing plate. Position the accessory against the wall and mark outline



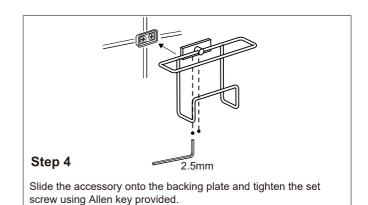
## Step 2

with pencil.

Position the backing plate flat side down on the wall and mark holes with pencil.



Predrill 3/16" holes on the wall to fit wall plugs. Insert wall plugs into the wall. Position backing plate flat side down over the plugs and install screws.



KARTNERS.COM | 1.877.490.3537 | 604.628.0567