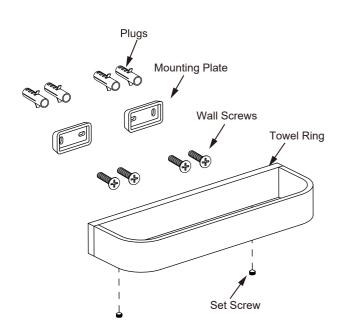
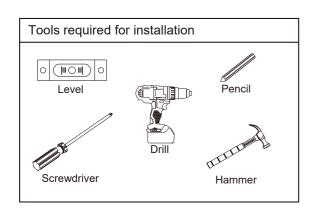
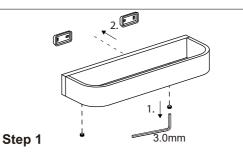
## **BONN COLLECTION**

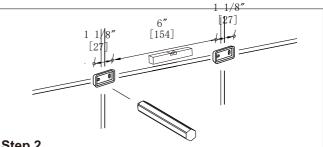
**TOWEL RING** 238460





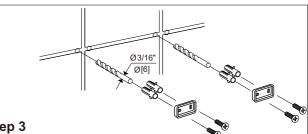


Loosen the set screw on the accessory and remove the backing plate. Position the accessory against the wall and mark outline with pencil.



## Step 2

Position the backing plate flat side down on the wall and mark holes with pencil.



Step 3

Predrill 3/16" holes on the wall to fit wall plugs. Insert wall plugs into the wall. Position backing plate flat side down over the plugs and install screws.

