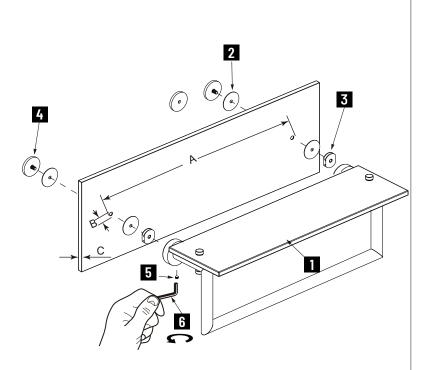


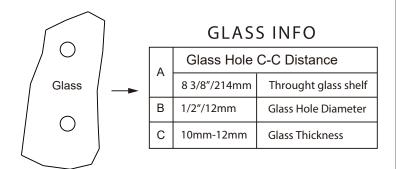
OSLO COLLECTION

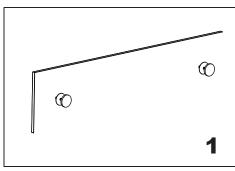
GALSS MOUNTED GLASS SHELF

1441676TG

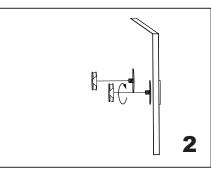


1.Throught glass Glass Shelf x 1 2.Clear Gasket x 4 3.Fixing Bracket x 2 4.End Cap x 2 5.Set Screw M5 x 2 6.Allen Key 2.5mm x 1

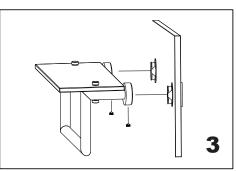




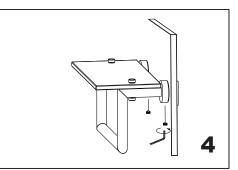
Install the end cap (bolts) throught the glass holes, make sure the rubber gaskets are between end caps&glass.



Screw in the fixing brackets into the end cap bolts.



Add the towel bar on the fixing brackets,make sure the set screws holes in the bottom.



Fix the set screws on the end caps,tighten it to avoid loose from fixing brackets.