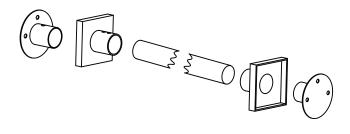


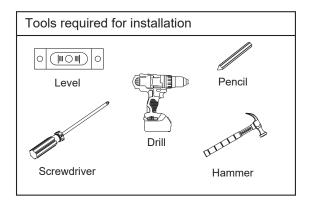
MADRID COLLECTION

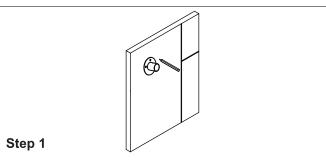
SHOWER ROD

5'/60" KSR-5BR-262 6'/72" KSR-6BR-262

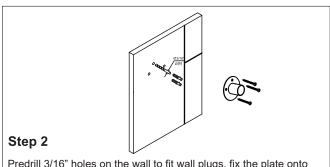




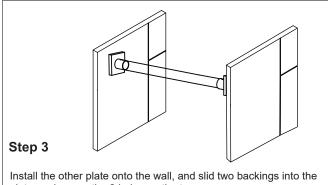




Position one side back plate against the wall and mark outline with pensil.



Predrill 3/16" holes on the wall to fit wall plugs, fix the plate onto the wall, make sure the post hole on the top.



plate, make sure the 2 holes on the top.

